



SPLIDSTI

0445120007 Injector CRIN1-14/16 Technical File

Stand
1.0445120007 Injector's Introduction
1.1. 0445120007 Injector's Basic Information
1.1. 0445120007 Injector's Basic Information
1.3.0445120007 Injector's Matching Information
1.4.0445120007 Injector's Parameter
1.5.0445120007 Injector's Specifications and Dimensions
1.6. 0445120007 Injector's Quality Control
1.6. 0445120007 Injector's Quality Control 5 1.7. 0445120007 Injector's Customized Service 5
1.8.0445120007 Injector's Packing List and Package Size
1.9.0445120007 Injector's Testing Standard and Certificate
1 10 0445120007 Injector's Warranty Instructions
1.11.0445120007 Injector's Manufacturer
2.0445120007 Injector Technical Support
2.1.0445120007 Injector's Part Number Location
2.2.0445120007 Injector's Application Scenarios
2.3.0445120007 Injector's Installation
2.4. 0445120007 Injector 's Reasons for Not Working Normally
2.5. 0445120007 Injector 's Causes of Damage10
2.6.0445120007 Injector's Technical Support Obtaining Methods
3.0445120007 Injector's Purchase and Delivery
3.1.0445120007 Injector's Purchase Payment Term 11 3.2.0445120007 Injector's Main Sales Markets 11 3.3.0445120007 Injector's Declaration Requirements 11
3.3.0445120007 Injector's Declaration Requirements
3.4.0445120007 Injector's Shipping Ways
3.5.0445120007 Injector's Lead time
3.6.0445120007 Injector's Logistics Time for Destination Out of China's Areas
3.7.0445120007 Injector's Packing
4.0445120007 Injector's Storage Standard13
5. Company Information
5.1. Company Introduction
5.2. Salesmen's Contact Information 15
5.2. Salesmen's Contact Information 15 6. Copyright Statement 15
SANDAL SA
SATERIL SATERIL SATERIL SATERIL SA

Mob/WhatsApp: +86 13410541523 Email : ruby@shumatt.com © 2022 Shenzhen Shumatt Technology Co., Ltd

The The The Arts and The Arts

. mpr

Tel: +8675523215133 Website : www.shumatt.com

ATTACK STATE STATE STATES

0445120007 Injector CRIN1-14/16 Technical File

SHIPS

3:1000

1.0445120007 Injector's Introduction

- All Star - 93⁻⁵⁰⁰ 28⁴⁵⁰ Shan Shan 1.1. 0445120007 Injector's Basic Information

Title	China made new high quality diesel injector 0445120007 fuel injector CRIN1-14/16
SKU 1 🔗	G2W20445120007/ G1Z140445120007/ DGH130445120007
SKU 2	Z14000B2B120007
1.2. 0445120007 In	jector's Common Part Number

1.2. 0445120007 Injector's Common Part Number

(1) Injector's Exchange Information

(=,),,,,,,,,,,,,,,,,,,,,,,,,,,,,,,,,,,,		<u>- A A A</u>
Injector Part Number	Universal Part Number	Re-manufactured Part Number
0445120007		0 986 435 508
0445120007	the the lite of	0 900 433 308
and the state of the	all	de all'all'all'all'all

(2) Injector's Application Information

Injector	AUDI	CASE	CASE IH	CUMMINS	DAF	FORD	IVECO	VW
Part	Car	Car	Car Model	Convinuity Car Model	Car	Car	Car	(VOLKSWAGEN)
Number	Model	Model			Model	Model	Model	Car Model
Stran Str	an ann	E. Stall	SPREAM SPREAM	and the second	AND STORE	States .	4896444/	1999 - 1999 1999 - 1999 - 1999 1999 - 1999 - 1999 - 1999 - 1999 - 1999 - 1999 - 1999 - 1999 - 1999 - 1999 - 1999 - 1999 - 1
04451200 07	2R0198 133	2830 957	2830224	4 897 271/ 2 830 957/ 2 830 244/ 2 830 224	1405332/ 1407306/ 1409652	BG5X 9E526 AA	2830224/ 2830221/ 32301595 00/ 4897271/ 2830957	2R0 130 201 A
0 986 435 508	DATI DATI DATI	2830957	2830957R/ 2830957	4 897 271/ 2 830 957/ 2 830 244/ 2 830 224	antitant' spirit	BG5X 9E526 AA	2995462/2 830957/48 96444/283 0224/2830 221/32301 59500/489 7271	2R0 130 201 A

-star (3) Injector's Part Number Common Writing

0445120007, 0 445 120 007, 0445 120 007, 0445120 007, 0 445120007, 0 445120 007, 0 986 435 508

18 C -

00555 att with 15 1.3.0445120007 Injector's Matching Information

- China

19

Vehical brand	Series	Car Model	Engine Model	Production date	Power KW	Horse power	Emission Standards	Manufacturer	Emissions(L)	Cylinder	Power Source V
PAZ PAVLO VO	3000 Serie	3237	ISBe 150.30	2000/01	110	150.00	S. S	CUMMINS	^{ين} 3.9 ⁵⁰ ۽	A. A. A.	24
IVECO [⊚]	Euro Carg o 2003	Euro Carg o	F4AE04 81A*C	2003/09 - 2005/08	125 125	170	re solaterer	IVECO	5.9 3.9	4 50	24

Mob/WhatsApp: +86 13410541523 Email : ruby@shumatt.com © 2022 Shenzhen Shumatt Technology Co., Ltd

	5HU		T Sł	nenzhen	Shur	natt Tec	hnology	v Co., Ltd			
	NORTS.	100 E 17	NOT STREET	1997 - 1997	857 _ AN	NAT THE OWNER	Transfer ??	and the second second	517	12.50 MT - 12	
IVECO	Euro Carg o 2003	Euro Carg o 100 E 18	F4AE06 81E*C	2003/09 - 2005/08	134	182.5	r shinn	IVECO.	్ _{ప్} 5.9ో ్	19.50 6 St. 19	24
S IVECO	Euro Carg 0 2003	Euro Carg 0 100 E 18	F4AE34 81B*	2006/09 2014/01	130	5182500 part 177 5182555	STREET,	IVECO	3.9 (3.9 (192.000 ⁴ 519 192.000 ⁴ 519	24
IVECO	Euro Carg 0 2003	Euro Carg o 100 E 18	F4AE36 81C*	2005/09 - 2014/01	يون 135 مريم مريم	184	r statent	IVECO	5.9 11 studenti s	19200911 519 6 19200911 519	24
IVECO ^S	Euro Carg o 2003	Euro Carg o 100 E 21	F4AE06 81D*C	2003/09 - 2005/08	154 154	209	T SHADONT	SALIDIATI IVECO	5.9	1985559775 6 5349	24
IVECO	Euro Carg o 2003	Euro Carg o 110 E 22	F4AE36 81B*	2007/09 - 2014/01	160	218	r' stant	IVECO	ో _ు 5.9ో,	6	24
ې IVECO چ	Euro Carg 0 2003	Euro Carg o 120 E 28	F4AE06 81A*C	2003/09 2005/08	202	275 30-1275	STRUTT	IVECO	5.9.11 5.9.11	294.2000 5295 294.2009 6 1 5295	24
IVECO	Euro Carg 0 2003	Euro Carg o 140 E 28	F4AE06 81A*C	2003/09 - 2005/08	يون 202 مراجع	275 574,275	T SPALMANT SPALMANT	IVECO	5.9 11 stanti	1925534771 3492 6 4925534777 3499	24
IVECO	Euro Carg o 2003	Euro Carg o 140 E 28	F4AE36 81E*	2005/09 - 2014/01	205	279	T SHADONT.	SHUDDATT IVECO	11 34 00 1 5.9	82559775 6 548	24
IVECO	Euro Carg o 2003	Euro Carg 0 150 E 18	F4AE06 81E*C	2003/09 - 2005/08	134	182	Transfer	IVECO	^{ന്} ം5.9 ^{ന്റ} ം	1.1.1.1.1.1.1.1.1.1.1.1.1.1.1.1.1.1.1.	24
iveco ∮	Euro Carg	Euro Carg O	F4AE34 81A*	2005/09 - 2014/01	134	182	States States	IVECO	3.9	4 4	24

Mob/WhatsApp: +86 13410541523 Email : <u>ruby@shumatt.com</u> © 2022 Shenzhen Shumatt Technology Co., Ltd

	5HU		Sł	nenzhen	Shur	natt Tec	hnology	v Co., Ltd			
	o 2003	150 E 18	13.00 M. 13	1887 - 1818	877 _ 83	TITT - NOT	Transfer ??	-10 ¹⁰¹⁷⁷ -1010	57	12.50 MT - 12	-
IVECO	Euro Carg o 2003	Euro Carg 0 160 E 18	F4AE34 81A*	2005/09 - 2014/01	134	182	T SHARME	IVECO	് _ട ു.ഇന്	19-14 - 19-14 - 19-14	24
ة IVECO	Euro Carg 0 2003	Euro Carg o 160 E 21	F4AE06 81D*C	2003/09 - 2005/08	چې 154 پې	209	STREET,	IVECO	5.9 K	1997 - 1999 1997 - 1999 1997 - 1999	24
iveco	Euro Carg o 2003	Euro Carg 0 180 E 21	F4AE06 81D*C	2003/09 - 2005/08	^{پيري} 154 پيري	209 514.00	rr Stellowrr	IVECO	5.9 11 5.9	17.200 T 317	24
IVECO (Euro Carg o 2003	Euro Carg o 90 E 21	F4AE06 81D*C	2003/09 - 2005/08	154	209-209	T SRUDDIT	IVECO	ີ່ _ສ 5.9 ⁵¹ ;	8-59 6-59	24
ہ IVECO	Euro Carg 0 2014	Euro Carg o 140 E 22	F4AFE61 1C*	2013/09	162	stern stern stern	T SHURT	SAUDAN SAUD SAUDAN SAUD	6.7 States 1	192000 - Sta	24
IVECO	Tect or	240 E 25 (S)	F4AE36 81D*	2008/12 - 2012/04	186	253	STREET,	IVECO	َ 5.9 [°] -	1 ⁴⁰⁰ 6 31	24

and a state of the other of the 1.4.0445120007 Injector's Parameter

Adaptation System: Common Rail System Injector Series: 120 Series Parameter Performance: CRIN1-14/16 Matching Accessories: Gasket F 00R J02 175 (7.73*14.36*1.49 $\lesssim l^{1/2}$ -583 $S_{i}^{0,1}$ Injector Type: Electromagnetic Injector Support System Maximum Pressure: 1,400 Vehicle Configuration Information: AUDI/CASE/CASE SHR287 (CASE INTERNATIONAL)/ CUMMINS/DAF/FORD/IVECO/VW (VOLKSWAGEN)

SARATT SA
1.5.0445120007 Injector's Specifications and Dimensions
Injector Size: 21.5cm*4 cm *4 cm = 344cm ³ (L*W*H=V) Injector Net Weight: 0.55kg
Injector Net Weight: 0.55kg
Gross Weight: 0.6kg Injector Quality: China Made Brand New
Gross Weight: 0.6kg Injector Quality: China Made Brand New
Package Size: 28cm*7 cm *7 cm = 1372 cm ³
- The Print of the Other Other Other

Mob/WhatsApp: +86 13410541523 Email : ruby@shumatt.com © 2022 Shenzhen Shumatt Technology Co., Ltd Tel: +8675523215133 Website : www.shumatt.com

 $\otimes^{\mathbb{R}^3}$

Injector Type: Diesel Common Rail Injector 319.20¹⁹ MOQ: 4 Pieces

1.6. 0445120007 Injector's Quality Control

(1) Injector Testing

All injector spare parts are tested for electrical characteristics, accuracy, high temperature, low temperature, withstand voltage, leakage, durability, and various working conditions.

(2) Injector Assembling

And the quality control of the injector production and installation process, our company strictly follows the standard product installation data and product installation steps to install, such as injector stroke test, injector solenoid valve tightening torque, injector nozzle tightening torque,

(3) Injector Inspection

NOPEN.

The factory inspection of the injector is undergone full inspection, random inspection, and batch inspection three inspections. Different brands of test benches are used to test the same fuel injector for a total of no less than three times for factory inspection, and the fuel injector installation testing environment are progressed in dust-free workshop.

1. 15 P. 1 1.7. 0445120007 Injector's Customized Service

(1) Injector's Customized Service: Meet the customized needs of OEM manufacturers for shell lettering, logo engraving, injector internal packaging, injector external packaging and labels customized, etc.

			S n na na na na na na na na
Injector nozzle engraving	Injector house lettering and QR code	Injector solenoid valve engraving	Injector box and label

(2) Injector's Customized Service Requirements:

The purchased of customized injector are not less than 10 pieces.

Customized injector packages no less than 1000 pieces.

Customized products involve the need of specify logo, the OEM manufacturer needs to provide trademark authorization and the sample of logo image file.

A Once the customized fuel injector is sold, it cannot be returned or exchanged if there is no quality problems.

1.8.0445120007 Injector's Packing List and Package Size (1) Injector Spare Parts List

No.		2	3
aton aton	34g - 34g	ster ster	s ^{ie} 🦱 si ⁱ
Image			still V ist
Name	Fuel Injector	O-Ring	Gasket F 00R J02 175
Description	Fuel injector part number: 0445120007	Ensure to meet the standard of the sealing performance between the injector and the engine	Made of brass, used to ensure the tight fit between the injector cap end and the engine
No.	1 4 1	5 5 T	61

Mob/WhatsApp: +86 13410541523 Email:ruby@shumatt.com © 2022 Shenzhen Shumatt Technology Co., Ltd

Shenzhen Shumatt Technology Co., Ltd	
	the state
	55
Nozzle Protective Cover Cap Injector House Protective Cover Cap Solen	noid Valve Protective Cap
Protect nozzle holes from Protect oil inlet from	he solenoid valve body and s from being damaged by forces
No. 34 37 7 37 8 8 31 31 31 31	3 ²¹ 9 3 ²¹ 3 ³
all all and an an all all all all all all	. 0.507
Name VCI Anti-rust Bag Bubble Bag	Injector Packing Box
Description Prevent fuel injector from rusting Prevent fuel injector from damaged by external forces Place injector accessori	ector and injector


Minors are forbidden to use the fuel injector assembly, O-ring, gasket, nozzle protective cover, fuel injector house protective cover, solenoid valve protective cover, VCI anti-rust bag, and air bubble bag to avoid personal injury.
 O-ring and gasket are disposable installation accesseries, and head to the unit for the second second

• O-ring and gasket are disposable installation accessories, and need to be replaced for re-installation.

▲ The nozzle protective cover, the injector house protective cover, and the solenoid valve protective cover are recyclable accessories that can be reused.

VCI anti-rust bags and bubble bags are non-degradable materials, please dispose of them properly after using.

▲ The injector and the installation parts should be coated with appropriate sealing oil during installation.



(2) Injector Box Size

an^{art}

Mob/WhatsApp: +86 13410541523 Email : <u>ruby@shumatt.com</u> © 2022 Shenzhen Shumatt Technology Co., Ltd Tel: +8675523215133 Website : www.shumatt.com

 $\mathcal{A}^{(p)}$

1.9.0445120007 Injector's Testing Standard and Certificate

We can provide the factory quality inspection test report of each injector to ensure that each injector delivered meets the engine performance indicators.

		-		
N	测试	报告	4.05.2019	10:42:09
N曲 <u>企业</u> : N语:	184	t;	111212	
NA:	427	8人:		
ar≏##E: Sið:		8单位:		
有篇:	*F	9姓名:		
N野田述:	mintos			5
2015年: 2016年9月1日:	Brays			
KILA.				
1521581070 - COGOC				
NA N LEAN TEST: 32 Rack: 37		8528-063 4-5 352	808 E 808 30 5 1 1 4 40 5 1 1 4	* 1
WARM: 37 Max: 20	147.5±16.5	 	<u>p</u>	
TL: au LL: HO	1 18.7±4.8	0 0	·····b·····	* *
WE: 4.9	4.5.21.8	0		* * *
en [a2]a5 [a] 使珍莉 _ 重守:		法规律制度。		
8 (800))				

55 55 1.10.0445120007 Injector's Warranty Instructions

-5⁵

15

(1) . Product Warranty Conditions and Instructions

It is necessary to provide pictures, videos, or test reports detected by the injector inspection equipment when the injector is abnormal during use as evidence to feed back to the salesman.

Abnormal conditions are properly explained such as: 1.Smoke, 2. Engine shake, 3. Difficulty starting the engine, 4. Engine noise, 5. oil leakage etc. - sthan

(2) . Injector Warranty Coverage

Within 15 days after customer receives the 0445120007 injector, if there is a performance failure and the product has no appearance damage, customer can choose to replace it or repair it;

If the 0445120007 injector has performance problems during the warranty period (3 months), and it is confirmed that it is product's problems after testing, you can contact our salesmen to replace the same model or a reworked product with the same performance for free;

If the injector house has obvious scratches, it can only be repaired and it will be returned as it is if the product is confirmed to be fault-free.

Tips: For products not covered by warranty, our company can provide paid maintenance services. For products after paid repaired, the same performance problem will have a free warranty period within 3 months from the date of repairing. SPRINT

(3) . Injector Out of Warranty Coverage

The warranty period has expired.

Injector failure caused by high temperature, high pressure, humidity, rain and snow, saline-alkali land, Store Store Street Street earthquake, and used in abnormal environment.

Customer disassembles or repairs the injector personally resulting in damage to the injector.

Injector damage caused by man-made reasons (throwing, strong magnetic field magnetization, set fire). Injector failure or injector damage caused by non-injector design, technology, manufacturing, quality and other issues. and a state of the state of the

Mob/WhatsApp: +86 13410541523 Email:ruby@shumatt.com © 2022 Shenzhen Shumatt Technology Co., Ltd

Injector failure due to system pressure exceeding system approved pressure.

Injector failure caused by system voltage exceeding approved voltage.

Injector failure caused by impurities (water, lead, aluminum powder, iron powder, sulfide) in the system fuel exceeding the standard requirements.

Injector failure caused by not installing according to the tightening torque specified in the vehicle engine maintenance manual (the tightening torque is too large or too small).

Injector failure caused by not following the installation angle specified in the vehicle engine maintenance manual.

Injector failure caused by not following the cleaning requirements specified in the vehicle engine maintenance manual.

Injector failure caused by failure to replace consumable parts as specified in the vehicle engine maintenance manual.

Injector failure caused by not complying with the intake system fit clearance and exhaust system fit clearance requirements specified in the vehicle engine maintenance manual.

Failure to replace the consumable parts and the fitting clearance of the oil inlet system pipeline and the fuel injector connection in accordance with the fuel intake system specified in the vehicle engine maintenance manual.

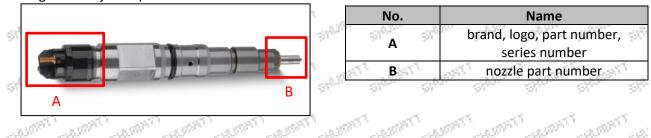
1.11.0445120007 Injector's Manufacturer

Injector's manufacturer: Shenzhen Shumatt Technology Co., Ltd

2.0445120007 Injector Technical Support

2.1.0445120007 Injector's Part Number Location



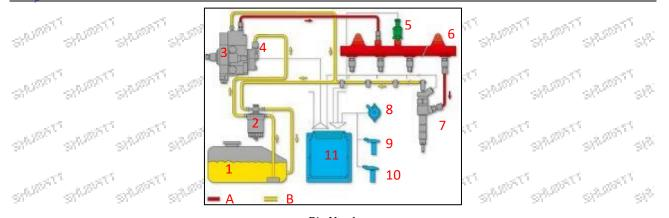


2.2.0445120007 Injector's Application Scenarios

Common rail system is an oil supply method refers to the diesel oil from the fuel tank sucked out by the gear pump through the oil-water separator and the gear pump to diesel fine filter, high-pressure pump, common rail pipe, and fuel injector, all together with the closed-loop fuel supply system composed of sensors and ECU that completely separates the generation of injection pressure and the injection process from each other.



Mob/WhatsApp: +86 13410541523 Email : <u>ruby@shumatt.com</u> © 2022 Shenzhen Shumatt Technology Co., Ltd



		25	Pic	: No. 1	h. h. l	1	
No.	Name	No.	Name	No.	Name	No.	Name
1	Tank	5	Common Rail Pressure Sensor	9	Engine Crankshaft Sensor	A	High Pressure Oil Circuit
\$ ¹⁰ 2	Diesel Filter	6	Common Rail Pipe	10	Camshaft Sensor	B	Low Pressure Oil Circuit
3	High-Pressure Pump	് 7	Injector	11	ECU Electronic Control Unit	100	The The
4	Fuel Gear Pump	8	Accelerator Pedal	all the second	and and and	er de	al al

2.3.0445120007 Injector's Installation

SHUMAT

(1) .0445120007 Injector's Installation Precautions:

▲ The replacement of the fuel injector must strictly follow the electrical system, the approved pressure of the low-pressure fuel intake system, the approved pressure of the high-pressure fuel circuit system, and fuel system replacement consumables requirements (including the low-pressure fuel circuit system filter and the high-pressure fuel circuit) specified in the vehicle engine maintenance manual,

A Replacement of wearing parts of the fuel system, cleaning requirements for the connection between the fuel system and the injector, the fitting clearance of the fuel injector connection, the installation angle and tightening torque of the injector, the fitting clearance of the intake system, and the fitting clearance of the exhaust system to ensure the service life of the engine and the normal operation of the injector.

▲ When installing the fuel injector on the engine, it is necessary to clean the engine block, cylinder head and other parts connected to the fuel injector, and ensure that there is no dust, carbon deposits, water, rust spots, etc.

Before installing, check whether the fuel injector nozzle gasket has been replaced and installed on the fuel injector.

When installing the fuel injector, apply lubricant between the fuel injector, fuel nozzle sealing gasket and O-ring.

▲ Without replacing new gasket can lead to: deformation of the tight cap of nozzle, deformation of nozzle, deformation of nozzle orifice, oil leakage and air leakage, which will cause serious damage to the fuel injector and nozzle to break and cause damage to the engine.

When installing the injector on the engine, please carefully check the components related to the installation of the injector, such as the injector pressure plate, screw, injector rod and other accessories are not deformed, and install it in strict accordance with the operation steps of the engine maintenance manual.
 It is forbidden to operate the bare injector for a long time in an environment with serious dust pollution and corrosion to iron products.

It is forbidden to operate the bare injector for a long time in a strong magnetic field environment.

2.4. 0445120007 Injector 's Reasons for Not Working Normally

(1) There is air in the oil circuit of the engine fuel system.

(2) Vehicle oil pump oil supply system is not normal.

(3) Engine common rail system oil leakage or pressure limiting valve damage.

(4) There is a short circuit, cutting out and poor contact in the wiring harness connected to the fuel injector of the vehicle.

(5) The long-term placement of the injector causes the anti-rust oil to solidify, and the internal components are stuck or the oil holes are blocked.

Before installing, carefully check whether other components in the common rail system except the fuel injector are damaged so as to prevent the fuel injector from not working properly after being replaced.

2.5. 0445120007 Injector 's Causes of Damage

(1) Didn't operate properly according to engine maintenance manual during disassembly or installation, resulting in damage to the injector. 17 C all and in 120 1780

(2) The fuel oil used for the vehicle does not meet the standard cause damage to the injector, such as: the water content in the fuel oil exceeds the standard, iron powder, aluminum powder, sulfide impurities exceed ALTERT'S REFERE ALL REAL the standard, etc.

(3) The engine is not regularly maintained according to the engine maintenance manual (please refer to the vehicle maintenance manual for the maintenance mileage). For example, failure to replace the lubricating oil of the engine system for a long time will cause abnormal wear of the engine, excessive exhaust gas volume or a large amount of carbon deposits inside the engine. The filter is not replaced during maintenance or the replaced filter cannot reach the original filter standard. all above reasons can cause damage to the injector.

(4) The abrasion of the oil pump produces iron powder and aluminum powder enter the fuel injector and cause damage to the fuel injector. Bar Bar 100 1995 -199

(5) The deformation and abrasion of fuel tank result in iron powder or aluminum powder entering the fuel injector and causing damage to the fuel injector.

(6) The fuel injector is damaged due to replacement or adjustment of the relevant parts of the fuel injector. For example, the valve clearance does not meet the standard after the engine is repaired, the replacement or modification of the wiring harness connected to the injector fails to meet the original standard.

(7) The engine is overheated and overloaded for a long time working results in damage to the fuel injector. (8) The injector will be damaged naturally at the end of its working life.

(9) The injector is magnetized (injector parts' magnetic exceeded) causing the injector to not work properly. Before replacing the fuel injector, please check the engine parts carefully according to the engine maintenance manual to avoid the fuel injector being damaged again after replacement. $\mathcal{C}^{\mathbb{R}^{N}}$ -stor 38⁰⁰⁰ $\mathcal{A}^{\mathcal{A}}$ S^{0}

2.6.0445120007 Injector's Technical Support Obtaining Methods

(1) Injector Technical File, visit <u>http://shumatt.com</u> to get the technical file.

(2) Injector Technical Videos

 $c^{(1)}$ Facebook: Visit https://www.facebook.com/hison.li to get the technical videos, constantly follow can get more information.

YouTube: https://www.youtube.com/channel/UCByvYBx7VjV mAfxh Hu-aw to get the technical videos, constantly follow can get more information.

Shumatt: Visit http://shumatt.com to get the technical videos.

Mob/WhatsApp: +86 13410541523 Email:ruby@shumatt.com © 2022 Shenzhen Shumatt Technology Co., Ltd

(3) Injector Information Query Software

TruckBook Parts EPC APP, Android/Apple App Store download and install, visit http://shumatt.com to get the download and installation tutorial

(4) Search The fuel injector test data through TruckBook Parts EPC APP. $\mathbb{R}^{\mathbb{N}}$

3.0445120007 Injector's Purchase and Delivery

3.1.0445120007 Injector's Purchase Payment Term

Payment Terms: T/T, PayPal, Alipay, WeChat

Please contact our salesmen for specific payment information. 1200 and h and the

The The 3.2.0445120007 Injector's Main Sales Markets

Injector main sales markets: Asia, Europe, North America, South America, Africa etc. 2.000

685

n 40^{267, 2} a di ^{fan} 3.3.0445120007 Injector's Declaration Requirements

Shumatt can assist customers to provide the following documents for import customs clearance: : All contract, invoice, packing list, bill of lading, insurance policy, certificate of origin, etc.

3.4.0445120007 Injector's Shipping Ways

173 Destination in China areas: SF Express, Debon Express, the corresponding logistics company can be provided according to customer requirements in special cases.

Destinations out of China's areas: DHL, UPS, FedEx, TNT air, ocean or other shipping methods required by customers.

3.5.0445120007 Injector's Lead time

Lead time: Send out within 3 – 7 working days after receiving payment (Except for special products and special cases).

3.6.0445120007 Injector's Logistics Time for Destination Out of China's Areas

DHL Logistics Time :

15

Country or Region of Departure	Hong Kong, China	Other Countries or Regions of Asia	Australia and New Zealand	Europe	America	Other Countries
China's Mainland	7 Days	7 Days	8 Days	8 Days	8-12 Days	7-10 Days

UPS Logistics Time: Country or Region of Departure: China's Mainland

Country of Destination	Estimated Arrival Time	Country of Destination	Estimated Arrival Time	Country of Destination	Estimated Arrival Time
Japan	3 Days	UK	5-7Days	Egypt	5-7 Days
Turkey	5-7 Days	Singapore	3 Days	Switzerland	5-7 Days
Bahrain	5-7 Days	Latvia	7-10 Days	New Zealand	7-10 Days
Sri Lanka	5-7 Days	Thailand	3 Days	Austria	5-7 Days
Romania	5-7 Days	Vietnam	3-5 Days	Estonia	5-7 Days
Malaysia	3-5 Days	Israel	5-7 Days	Mexico	7-10 Days
France	5-7 Days	America	5-7 Days	United Arab Emirates	5-7 Days
Italy	5-7 Days	Netherlands	5-7 Days	Bengal	7-10 Days

Mob/WhatsApp: +86 13410541523 Email:ruby@shumatt.com © 2022 Shenzhen Shumatt Technology Co., Ltd

		enzhen Shumatt	Technolog	gy Co., Lla	
Lebanon	5-7 Days	Philippine	3-5 Days	Greece	7-10 Days
South Korea	3 Days	Spain	5-7 Days	Myanmar	5-7 Days
Canada	5-7 Days	Germany	5-7 Days	Saudi Arabia	7-10 Days
Portugal	5-7 Days	Australia	5-7 Days	South Africa	7-10 Days
Denmark	5-7 Days	Belgium	5-7 Days	Ukraine	7-10 Days
India	7-10 Days	Qatar	7-10 Days	Poland	5-7 Days
Indonesia	3-5 Days	Morocco	7-10 Days	Pakistan	7-10 Days
Kuwait	7-10 Days	Trans Trans Tra	Frank Press	t and and	12000

The logistics time is for reference only, subjects are according to the actual arrival.

3.7.0445120007 Injector's Packing

Domestic express packaging: Usually wrapped in waterproof scotch tape, such as picture No.2. **International express packaging:** Wrapped with waterproof yellow tape After wrapping the black protective film, such as picture No. 3.

Pallet Shipping: Use fumigation free and recycling trays that meet export requirements, and use white wrapping protective film to wrap and bind with cable ties for the outside, such as picture No. 4, also, the products can be packaged according to customers' requirements.

• The packing tray is made of plastic and can be recycled.

Transparent tape, yellow tape, black wrapping protective film, white wrapping protective film are non-degradable materials, please dispose of them properly.

Minors are prohibited from using transparent tape, yellow tape, black wrapping protective film, and white wrapping protective film to avoid personal injury.





Mob/WhatsApp: +86 13410541523 Email : <u>ruby@shumatt.com</u> © 2022 Shenzhen Shumatt Technology Co., Ltd



39.57 Pic No. 4 Pallet Shipping: Use pallet that meet export requirements, and use white wrapping protective film to wrap and bind with cable ties

4.0445120007 Injector's Storage Standard

(1) Choose a suitable storage place

The warehouse and cargo yard where the fuel injector is stored should be kept clean and dry, and away from the factory buildings that generate harmful gases and dust; do not mix with acids, alkalis, salts and other substances; the storage place should have a good drainage system; the cargo yard should be flattened with gravel or furnace ash etc. to enhance the water permeability of the surface layer to keep the reservoir area dry.

(2) Strict requirements of warehousing

Strict inspections should be carried out when the fuel injectors are put into storage, the surface cleaning work should be done well to remove water traces, oil stains, ash and other dirt, remove the rust and do antirust treatment in time. Packaged injectors must be protected from damage.

(3) Keep the warehouse dry and preventing moisture

The relative humidity is usually below 70% for the fuel injectors placed in the room, and the corrosion and h and the of the fuel injectors is significantly reduced. 1000 all's 95⁵

Injectors must be stored in the warehouse, and they are forbidden to store in the same warehouse with commodities with high water content. SPREAT SPREAT

(4) Stack Properly

After the injector is exposed to rain, the corrosion rate will increase significantly. The purpose of sealing is to isolate the injector from rainwater and humid air, so the warehouse window should be checked in time to avoid rainwater entering the warehouse - Sharr

If the fuel injector package is damaged, it should be repaired or replaced; when the package is damp, the packaging material should be dried; if the original anti-corrosion and oil applied at the factory is found to be damaged or dried up, it should be cleaned and re-applied oil in time.

It is forbidden to leave the injector exposed in the air for a long time. - 100⁰⁴⁷⁵

Mob/WhatsApp: +86 13410541523 Email:ruby@shumatt.com © 2022 Shenzhen Shumatt Technology Co., Ltd

1. 19 C. C.

A It is forbidden to store acids, alkalis, salts and other substances together with the injector.

NOT CL

. 1997 - C

. all 1

- The unpacked fuel injector must be rust-proof during secondary storage.
- 5. Company Information

- **Office Locations**
- Global Exhibitions

5.1. Company Introduction Chinese Name: 深圳市舒马特科技有限公司 English Name: Shenzhen Shumatt Technology Co., Ltd

Mob Phone/WeChat: +86-13410541523

HK Telephone: +852-67653519

Telephone: +86-755-23215133

Email: ruby@shumatt.com

Website: www.shumatt.net

• Shenzhen Office: 11-12, Floor 14, Building 13, Qinchengda Building, Exit A, Honglang North Subway Station, Bao'an District, Shenzhen, China's Mainland

STRUMPT'S RUPPT'

SPERMENT

SPAINS

Shenzhen Office: Room 428-430, Building B, Huafeng Zhigu Technology Industrial Park, Exit B, Fuyong Metro Station, Bao'an District, Shenzhen, China's Mainland

Hong Kong Office: Jianfa Street Industrial Zone, Tuen Mun, New Territories, Hong Kong, China

Mob/WhatsApp: +86 13410541523 Email : <u>ruby@shumatt.com</u> © 2022 Shenzhen Shumatt Technology Co., Ltd

After-sales Service Address: Please contact our salesmen to obtain and provide the corresponding product maintenance reasons (Reference: 1.10. 0445120007 Injector Warranty Instructions)

No.	Name WeChat/WhatsApp Email		Email	Facebook	ok YouTube
1	Ruby	+86-13410541523	ruby@shumatt.com	Hison Li	Hison Li
2,5000	lvy south	+86-18025299821	sales@shumatt.com	Ivy Shumatt	Shumatt IVY
3	Rebecca	+86-18025349821	sales01@shumatt.com	Rebecca SHUMATT	SHUMATT Rebecc
4	Janny	+86-18028749821	sales02@shumatt.com	Janny shumatt	Janny Shumatt
.5	Sam	+86-13316859821	Sales8@shumatt.com	Shumatt Sam	Sam Shumatt
6	Natalie	+86- 18938945856	sales15@shumatt.com	Shumatt Natalie	Lin Natalie
7	Ada	+86-1342286353	sales5@shumatt.com	Shumatt Ada	Ada Shumatt
8	Hison Li	+86-18318811871	web@shumatt.com	Hison Li	Hison Li
9	Mecca	+86-18938948618	sales11@shumatt.com	Shumatt Mecca	Shumatt Mecca
10	Eric	+86 18319033618	sales3@shumatt.com		
11	Wayne (Joaquín en español)	+86-13316959821	wayne@shumatt.com	shumattwayne	Wayne Shumatt
12	Sylvia	+86 18312499884	sales6@shumatt.com	Star Stor	18 - 18 - 18 - 18 - 18 - 18 - 18 - 18 -
		Visit http://shumatt.com to ob	tain the latest information of salesme	en	
	1 - 1	PS: Shumatt's sales-men's e	mails are all end with @shumatt.com		a a

6. Copyright Statement

-50

and Co

The copyright of any contents (including but not limited to parameters, data, text, charts, images, sounds or videos, etc.) provided in "0445120007 Injector CRIN1-14/16 Technical File" belong to Shenzhen Shumatt Technology Co., Ltd. Without the prior written permission of Shenzhen Shumatt Technology Co., Ltd., you are not allowed to modify any contents in "0445120007 Injector CRIN1-14/16 Technical File" in any way. At the same time, any conditions to spread, re-post, display the contents of "0445120007 Injector CRIN1-14/16 Technical File" should indicate that the cited article is from Shenzhen Shumatt Technology Co., Ltd., Any actions failure to follow above conditions to use "0445120007 Injector CRIN1-14/16 Technical File" will violate the "Copyright Law of the People's Republic of China" and other laws and regulations and the provisions of relevant international conventions. $\varphi^{(k)}$

Mob/WhatsApp: +86 13410541523 Email:ruby@shumatt.com © 2022 Shenzhen Shumatt Technology Co., Ltd